



IN-CHAIR WHITENING MADE SIMPLE



NO GINGIVAL BARRIER REQUIRED

Available exclusively from

HENRY SCHEIN®

DESIGNED FOR NO TOOTH SENSITIVITY NO-MESS PRECISION APPLICATION 30 MINUTE TREATMENT*

*Refer to leaflet for full instructions.

TRADITIONAL IN-CHAIR WHITENING CAN BE CHALLENGING

SENSITIVITYINCONVENIENT
& MESSYIntegradImage: Sensitivity
and be a barrier to patients'
interest in teeth whiteningImage: Sensitivity
and gingival barrier
inconvenient to applyImage: Sensitivity
and gingival barrier
inconvenient to apply



COLGATE® OPTIC WHITE® PROFESSIONAL IN-CHAIR WHITENING KIT

WHITER TEETH MADE EASY WITH OUR UNIQUE TECHNOLOGY

APPLY



Precision pen applies a quick-dry film only where you need it





High-energy LED device accelerates whitening

SATISFY



Dramatically whiter teeth in 30 minutes* *Refer to leaflet for full instructions.

30 MINUTE TREATMENT TIME*

STEP 1 prepare the led device



Charge the whitening device overnight or at least 4 hours prior to the patient's appointment.

STEP 2 APPLY SERUM TO TEETH



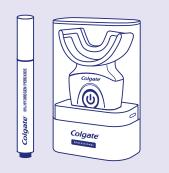
Insert cheek retractor. Wash and dry upper teeth, and apply one layer of the serum (Step 1) to the facial surfaces of the upper teeth and wait 10-15 seconds for a clear coating to form. Repeat these steps for the lower teeth.

STEP 3 INSERT LED DEVICE INTO MOUTH



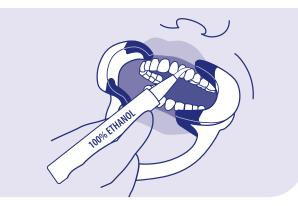
Remove cheek retractor and insert LED device into the patient's mouth, light side up. Ask patient to gently bite down, to ensure the teeth are completely in the tray.

STEP 5 (OPTIONAL) AT-HOME WHITENING



Send patient home with the device and Colgate Optic White 6% Hydrogen Peroxide Refill Pen for whitening maintenance.

STEP 4 CLEAN UP AND REPEAT 3 TIMES



Remove the LED device, and reinsert the cheek retractor. Apply ethanol (Step 2) to each treated tooth surface of the upper teeth, and gently rub a cotton roll over each tooth to remove the dried whitening serum. Repeat these steps for the lower teeth. Repeat steps 2-4 two more times for a total of 3 applications and removal of the film.

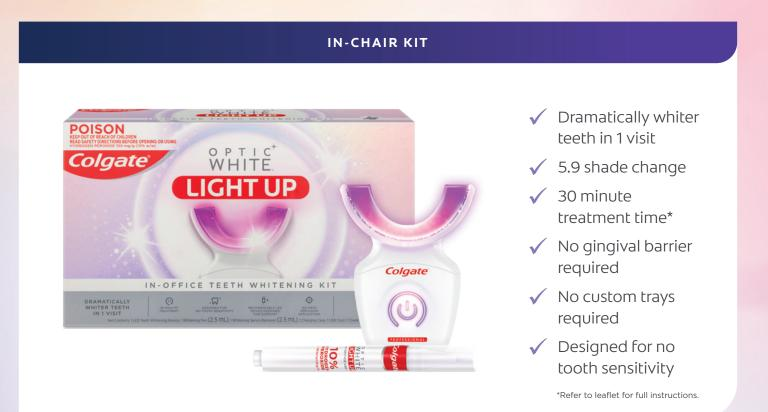


*Refer to leaflet for full instructions.



BUILD YOUR PRACTICE

WITH COLGATE[®] OPTIC WHITE[®] PROFESSIONAL



TAKE-HOME KIT

Our best **at-home** whitening technology



Available exclusively from

HENRY SCHEIN®

REFILL PEN

For **ongoing maintenance** along with our unique LED device



Visit henryschein.co.nz for more details.